Technical sheet

MRT 2470 PRIVILEGE PLUS

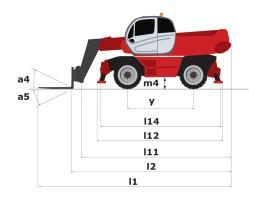
Rotating Telehandlers

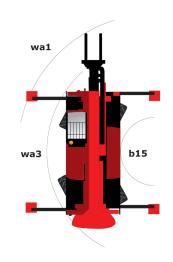


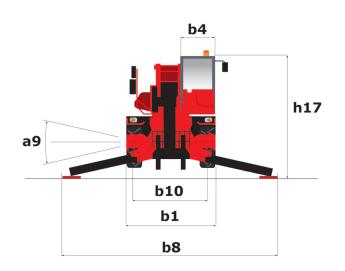




Capacities		
Max. capacity	7000 kg	15432.36 lbs
Max. lift height	24.80 m	81 ft 36 in
Max. reach	20.50 m	65 ft 62 in
Dimensions		
l2 - Length to fork heel	7.55 m	24.77 ft
l1 - Overall length	8.75 m	26.24 ft
b1 - Overall machine width	2.49 m	8.17 ft
b8 - Overall width with stabilisers extended	6.25 m	20.50 ft
h17 - Overall height	3.05 m	10 ft
b15- Inside turning radius	6.50 m	21.32 ft
m4 - Machine ground clearance	0.35 m	1.15 ft
a4 - Tilt-up angle	12.30 °	12.30 °
a5 - Tilt-down angle	108.70 °	108.70 °
Standard tyres	Pneumatic	Pneumatic
Standard forks	1200 x 130 x 60	47.2 x 5.11 x 2.36
Weight	21760 kg	47972.59 lbs
Stabilisers		
Туре	Telescopic Duplex	Telescopic Duplex
Controls	Individual or Simultaneous	Individual or Simultaneous
Engine		
Brand	Mercedes	Mercedes
Environmental standards	OM 934 E4-5 - Stage 4 / Final Tier 4	OM 934 E4-5 - Stage 4 / Final Tier 4
Power	176 hp / 129 kW	176 hp / 129 kW
Max. torque	750 Nm at 1500 rpm	553 ft.lbs at 1500 rpm
Number of cylinders - Capacity	4 - 5130 cm³	4 - 313 in ³
Injection	Direct	Direct
Cooling	by Water	by Water
Transmission		
Туре	Hydrostatic	Hydrostatic
Drawbar pull	9500 daN	21356.85 lbf
Parking brake	Automatic negative parking brake	Automatic negative parking brake
Service brake	Hydraulic	Hydraulic
Hydraulics		
Type of pump	MachinePumpType.Variable	MachinePumpType.Variable
Hydraulic flow rate	180 l/min	47.50 gpm
Pressure	350 bar	5076.32 psi
Tank capacities		
Hydraulic oil	290	76.60 US gal.
Fuel	290	76.60 US gal.
AdBlue Diesel Exhaust Fluid (DEF)	57	15.05 US gal.
Noise & vibration		
Noise at driving position (LpA)	79.70 dB(A)	79.70 dB(A)
Noise to environment (LwA)	108 dB(A)	108 dB(A)
Vibration on hands/arms	<2.50 m/s²	<8.2 ft/s²

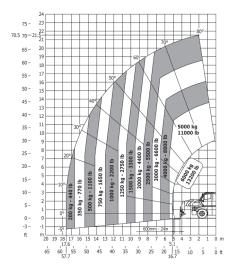


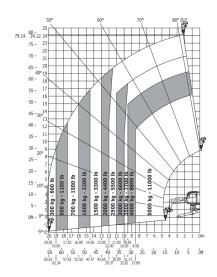


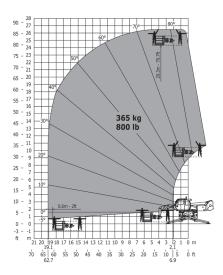


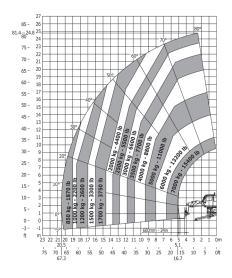
Other data
l11 - Overall length of fork carriage
l12 - Overall width at stabilisers
b8 - Overall width with stabilisers extended
b4 - Overall cab width
l14 - Length of frame
y - Wheelbase
a9 - Levelling corrector
a4 - Tilt-up angle
a5 - Tilt-down angle
b10 - Front wheel gauge (middle of wheels)
b11 - Rear wheel gauge (middle of wheels)
Wa1 - Outer turning radius (with forks)
Wa3 Frame outer turning radius

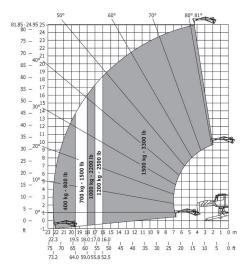
Metric
7.55 m
8.75 m
6.25 m
0.99 m
5.60 m
3.25 m
7.40 °
12.30 °
108.70 °
2.05 m
2.05 m
6.50 m
1.50 m

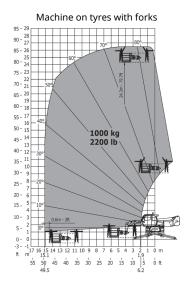

















Siège Social 430 rue de l'Aubinière - 44150 Ancenis Cedex - France Tel: +33(0)2 40 09 10 11 - Fax: +33 (0)2 40 09 10 97 www.manitou.com



This brochure describes versions and configuration options for Manitou products which may be fitted with different equipment. The equipment described in this brochure may be standard, optional or not available depending on version. Manitou reserves the right to change the specifications shown and described at any time and without prior warning. The manufacturer is not liable for the specifications given. For more information, contact your Manitou dealer. Non-contractual document. Product descriptions may differ from actual products. List of specifications is not comprehensive. The logos and visual identity of the company are the property of Manitou and may not be used without authorisation. All rights reserved. The photos and diagrams contained in thisbrochure are provided for information only.

MANITOU BF SA - Limited company with board of directors - Share capital: 39,547,824 euros - 857 802 508 RCS Nantes